

SCORE BY QUARTERS

Team	1st	2nd	3rd	4th	Total
Tulsa	13	7	6	3	29
East Carolina	14	10	0	3	27

SCORING SUMMARY

Qtr	Time	Scoring Play	V-H
1st	13:34	TLS - #18 K.Benjamin 31 yd pass from #11 K.Francis (#91 C.Meyer kick missed), 4-75, 01:26	6-0
1st	10:20	ECU - #1 J.Johnson 4 yd pass from #15 A.Flinn (#95 A.Conrad kick), 6-75, 03:14	6-7
1st	04:48	ECU - #47 R.Harris 50 yd rush (#95 A.Conrad kick), 1-40, 00:25	6-14
1st	01:54	TLS - #87 L.McGary 15 yd pass from #11 K.Francis (#91 C.Meyer kick), 4-26, 01:18	13-14
2nd	12:49	TLS - #3 B.Jackson 1 yd rush (#91 C.Meyer kick), 6-45, 02:36	20-14
2nd	08:27	ECU - #88 J.Hatfield 32 yd pass from #15 A.Flinn (#95 A.Conrad kick), 9-78, 04:17	20-21
2nd	00:02	ECU - #95 A.Conrad 29 yd FG, 7-60, 03:25	20-24
3rd	09:16	TLS - #91 C.Meyer 28 yd FG, 8-71, 03:45	23-24
3rd	03:15	TLS - #91 C.Meyer 26 yd FG, 8-67, 03:32	26-24
4th	12:12	ECU - #95 A.Conrad 26 yd FG, 11-66, 06:03	26-27
4th	00:01	TLS - #91 C.Meyer 37 yd FG, 11-48, 02:23	29-27

TIME DETAILS

Kickoff time: 02:06 PM End of Game: 05:36 PM Total elapsed: 03:30

OFFICIALS

Referee: Darryl DeBerry Umpire: Joseph Pennucci Linesman: Lance Thompson Line judge: Tracy Jones Back judge: Jeff Muha Field judge: Chris Junjulas Side judge: Tom O'Mara Center judge: Patrick Charles Replay Official: Wayne Pollard

WEATHER

Weather: Sunny 51 F Wind: North East 10 mph





FULL GAME

TULSA

RUSHING			No.	G	ain	Loss	1	Vet	TD) L	g	Avg
Anthony Watkins			18	1	111	5	1	06	0	4	6	5.9
Kirk Francis			3		23	0		23	0	1	7	7.7
Bill Jackson			9		18	2		16	1		7	1.8
Jordan Ford			3		5	1		4	0	4	4	1.3
	Total	s:	33	1	57	8	1	49	1	4	6	4.5
PASSING			C	;-A	-1	Yds	٦	TD	Lo	ong	5	Back
Kirk Francis			23	3-37	7-1	297		2	4	17		0
	Tota	als:	23	-3	7-1	297		2	4	17		0
RECEIVING			TA	R	No.	Yare	ds	YA	C	TD	L	.ong
Kamdyn Benjamin			8		6	14	3	4	5	1		47
Carl Chester			9		5	54	Ļ	3	3	0		16
Luke McGary			3		3	45	;	2	6	1		22
Nick Rempert			3		3	17	,	()	0		7
Anthony Watkins			2		2	19)	1	8	0		10
Bill Jackson			2		2	13	;	3	3	0		9
Jordan Ford			1		1	5		5	5	0		5
Ethan Hall			4		1	1		1		0		1
Braylin Presley			4		0	0		()	0		0
Grayson Tempest			1		0	0		0)	0		0
	Tota	als:	37	7	23	29	7	10)1	2		47
PUNTING			No		Yds	Avç	-	Lor	ng	In2	0	ΤВ
Angus Davies			3		132	44.	0	52	2	2		0
	Tota				132	44.	D	52	2	2		0
RETURNS		Pu	nt			Kicko	ff		I	Inte	rce	pt
	No	Yd	s L	g	No	Yds		Lg	No	Y	ds	Lg
Jordan Ford	0	0		0	2	44		30	0		0	0
Kamdyn Benjamin	0	0		0	1	21		21	0		0	0
Demarco Jones	0	0		0	0	0		0	1		0	0
Jaise Oliver	0	0	(0	0	0		0	1	1	2	2
Totals:	0	0	(0	3	65		30	2		2	2
FIELD GOALS			Q	tr	Tir	me	D	ist	1	Re		-
Chase Meyer			15	-		:13		16	E	BLO	-	
Chase Meyer			3r	d	09	:16	2	28		GC	00	C

HELD GOALO	Gu	THIC			1100	Juit
Chase Meyer	1st	05:13	4	6	BLOO	CKED
Chase Meyer	3rd	09:16	2	28	GO	OD
Chase Meyer	3rd	03:15	2	26	GO	OD
Chase Meyer	4th	00:01	3	37	GO	OD
KICKOFFS	No.	Yards	S.	Avg	тв	OB
Chase Meyer	1	50		50.0	0	0
Michael Slaba	6	308		51.3	1	0
ALL-PURPOSE	Rush	Rcv	KR	PR	IR	Total
Kamdyn Benjamin	0	143	21	0	0	164
Anthony Watkins	106	19	0	0	0	125
Carl Chester	0	54	0	0	0	54
Jordan Ford	4	5	44	0	0	53
FUMBLES						

FUMBLES Tulsa - None

East Carolina - Jsi Hatfield 1-1, Rahjai Harris 1-1, Jaylen Johnson 1-1

EAST CAROLINA

RUSHING		No.	Gain	Loss	Net	TD	Lg	Avg
Rahjai Harris		21	156	11	145	1	50	6.9
Alex Flinn		11	65	14	51	0	21	4.6
Javious Bond		4	23	0	23	0	14	5.8
Jhari Patterson		1	6	0	6	0	6	6.0
	Totals:	37	250	25	225	1	50	6.1
PASSING		С	-A-I	Yds	TD	Lo	ng	Sack
Alex Flinn		12	-18-2	184	2	4	1	3
	Totals:	: 12	-18-2	184	2	4	1	3
RECEIVING		TA	R No.	Yard	s Y/	AC	TD	Long
Chase Sowell		8	5	108	6	51	0	41
Jaylen Johnson		3	3	19		6	1	11
Jsi Hatfield		4	2	45	:	2	1	32
Rahjai Harris		1	1	12	1	2	0	12
Jhari Patterson		2	1	0	-	1	0	0
	Totals:	: 18	3 12	184	8	0	2	41

PUNTING			No.	Yds	Avg	Lo	ng	In20	ΤВ
Luke Larsen			3	101	33.7	4	1	1	0
	Tot	als:	3	101	33.7	4	1	1	0
RETURNS		Pun	t	H	Kickof	koff		Interce	pt
	No	Yds	Lg	No	Yds	Lg	No	Yds	Lg
Jsi Hatfield	1	4	4	3	46	25	0	0	0
Kamarro Edmonds	0	0	0	1	14	14	0	0	0
Jackson Barker	0	0	0	1	-7	0	0	0	0
Jaylen Johnson	0	0	0	0	-18	0	0	0	0
Shavon Revel	0	0	0	0	0	0	1	0	0
Totals:	1	4	4	5	35	25	1	0	0
FIELD GOALS			Qtr	т	ime	Di	st	Res	ult
Andrew Conrad			2nd	0	0:02	29	9	GO	DD
Andrew Conrad			4th	1:	2:12	20	6	GO	DC

KICKOFFS	No.	Yard	S	Avg	ΤВ	OB
Laith Marjan	6	349		58.2	3	0
ALL-PURPOSE	Rush	Rcv	KR	PR	IR	Total
Rahjai Harris	145	12	0	0	0	157
Chase Sowell	0	108	0	0	0	108
Jsi Hatfield	0	45	46	4	0	95
Alex Flinn	51	0	0	0	0	51





FULL GAME	TLS	ECU
FIRST DOWNS	23	17
Rushing	5	8
Passing	15	9
Penalty	3	0
NET YARDS RUSHING	149	225
Rushing Attempts	33	37
Average Per Rush	4.5	6.1
Rushing Touchdowns	1	1
Yards Gained Rushing	157	250
Yards Lost Rushing	8	25
NET YARDS PASSING	297	184
Completions-Attempts-Int	23-37-1	12-18-2
Average Per Attempt	8.0	10.2
Average Per Completion	12.9	15.3
Passing Touchdowns	2	2
TOTAL OFFENSE YARDS	446	409
Total offense plays	70	55
Average Gain Per Play	6.4	7.4
Fumbles: Number-Lost	0-0	3-3
Penalties: Number-Yards	9-86	6-65
PUNTS-YARDS	3-132	3-101
Average Yards Per Punt	44.0	33.7
Net Yards Per Punt	42.7	36.7
Inside 20	2	1
50+ Yards	1	0
Touchbacks	0	0
Fair catch	1	2
KICKOFF-YARDS	7-358	6-349
Average Yards Per Kickoff	51.1	58.2
Net Yards Per Kickoff	41.1	34.8
Touchbacks	1	3
Fair Catch Yards	10	0
Punt returns: Number-Yards-TD	0-0-0	1-4-0
Average Per Return	0.0	4.0
Kickoff returns: Number-Yds-TD	3-65-0	5-35-0
Average Per Return	21.7	7.0
Interceptions: Number-Yds-TD	2-2-0	1-0-0
Fumble Returns: Number-Yds-TD	0-0-0	0-0-0
Miscellaneous Yards	0	27
Possession Time	30:51	29:09
1st Quarter	09:52	05:08
2nd Quarter	07:13	07:47
3rd Quarter	07:17	07:43
4th Quarter	06:29	08:31
Third-Down Conversions	7-15	3-10
Fourth-Down Conversions	0-1	1-1
Red-Zone Scores-Chances	5-6	3-3
Touchdowns	2-6	1-3
Field goals	3-6	2-3
Sacks By: Number-Yards	3-14	0-0
PAT Kicks	2-3	3-3
2Pts Conversions	0-0	0-0
Field Goals	3-4	2-2
Points off Turnover	13	3





FULL GAME TULSA

# Name		Solo	Ast	Total	Sacks-Yds	TFL-Yds	FF	FR-Yds	Int-Yds	BrUp	Blks	QBH
1 Kendarin Ray		9	6	15	0.0-0	0.0-0	0	0-0	0-0	0	0	0
4 Tyree Carlisle		6	3	9	0.0-0	0.0-0	0	0-0	0-0	0	0	0
39 Dayne Hodge		3	4	7	0.0-0	0.0-0	1	0-0	0-0	0	0	0
25 Jaise Oliver		4	1	5	0.0-0	0.0-0	0	0-0	1-2	0	0	0
24 Julien Simon		2	2	4	1.0-4	1.0-4	0	0-0	0-0	0	0	0
40 Mitchell Kulkin		3	0	3	1.0-2	1.0-2	0	0-0	0-0	0	0	1
8 Coleton Smith		2	1	3	1.0-8	1.0-8	0	0-0	0-0	0	0	0
11 Demarco Jones		2	0	2	0.0-0	0.0-0	0	0-0	1-0	0	0	0
57 Zaid Hamden		1	1	2	0.0-0	0.5-1	0	0-0	0-0	0	0	0
0 Ben Kopenski		1	1	2	0.0-0	0.0-0	0	1-0	0-0	0	0	0
41 Dorian Hopkins		0	2	2	0.0-0	0.5-0	0	0-0	0-0	0	0	0
7 Xavier Lanier		1	0	1	0.0-0	0.0-0	0	0-0	0-0	0	0	0
3 Bill Jackson		1	0	1	0.0-0	0.0-0	0	0-0	0-0	0	0	0
26 Zach Neilsen		1	0	1	0.0-0	0.0-0	0	0-0	0-0	0	0	0
99 Everitt Rogers		0	1	1	0.0-0	0.0-0	0	0-0	0-0	0	0	0
94 Justin Lohrenz		0	1	1	0.0-0	0.5-0	0	0-0	0-0	0	0	0
50 Connor Strudwick		0	1	1	0.0-0	0.0-0	0	1-0	0-0	0	0	0
23 Canon Peters		0	1	1	0.0-0	0.0-0	0	0-0	0-0	0	0	0
32 Vontroy Malone		0	1	1	0.0-0	0.0-0	0	0-0	0-0	0	0	0
72 Tai Newhouse		0	1	1	0.0-0	0.0-0	0	0-0	0-0	0	0	0
44 Joseph Anderson		0	1	1	0.0-0	0.5-1	0	0-0	0-0	0	0	0
9 Kanion Williams		0	0	0	0.0-0	0.0-0	0	1-0	0-0	0	0	0
	Totals	36	28	64	3.0-14	5.0-16	1	3-0	2-2	0	0	1

EAST CAROLINA

#	Name		Solo	Ast	Total	Sacks-Yds	TFL-Yds	FF	FR-Yds	Int-Yds	BrUp	Blks	QBH
2	BJ Davis		1	7	8	0.0-0	1.5-2	0	0-0	0-0	0	0	0
4	Julius Wood		1	6	7	0.0-0	0.0-0	0	0-0	0-0	0	0	0
22	Michael Edwards III		2	3	5	0.0-0	0.0-0	0	0-0	0-0	0	0	0
3	Chad Stephens		0	5	5	0.0-0	0.5-2	0	0-0	0-0	0	0	0
28	Shavon Revel		3	1	4	0.0-0	0.0-0	0	0-0	1-0	0	1	0
11	Jeremy Lewis		3	1	4	0.0-0	1.0-1	0	0-0	0-0	0	0	0
6	Teylor Jackson		1	3	4	0.0-0	0.0-0	0	0-0	0-0	2	0	0
21	Jordan Huff		1	3	4	0.0-0	0.0-0	0	0-0	0-0	0	0	0
26	Isaiah Brown-Murray		3	0	3	0.0-0	0.0-0	0	0-0	0-0	1	0	0
25	Kingston McKinstry		3	0	3	0.0-0	0.0-0	0	0-0	0-0	0	0	0
7	Samuel Dankah		3	0	3	0.0-0	0.0-0	0	0-0	0-0	0	0	0
92	CJ Mims		0	3	3	0.0-0	0.5-1	0	0-0	0-0	0	0	0
56	D'Anta Johnson		0	3	3	0.0-0	0.0-0	0	0-0	0-0	0	0	0
99	J.D. Lampley		1	1	2	0.0-0	1.0-1	0	0-0	0-0	0	0	1
53	Suirad Ware		1	1	2	0.0-0	0.5-1	0	0-0	0-0	0	0	0
90	Elijah Morris		1	1	2	0.0-0	0.0-0	0	0-0	0-0	0	0	0
27	Dontavius Nash		1	0	1	0.0-0	0.0-0	0	0-0	0-0	0	0	0
33	Zakye Barker		1	0	1	0.0-0	0.0-0	0	0-0	0-0	0	0	0
17	Devon King		1	0	1	0.0-0	0.0-0	0	0-0	0-0	0	0	0
14	Antione Jackson		0	1	1	0.0-0	0.0-0	0	0-0	0-0	0	0	0
94	Xavier McIver		0	1	1	0.0-0	0.0-0	0	0-0	0-0	0	0	0
		Totals	27	40	67	0.0-0	5.0-8	0	0-0	1-0	3	1	1





TULSA

Pos	##	OFFENSE	Pos	##	OFFENSE
QB	11	Francis, Kirk	WR	1	Johnson, Jaylen
WR	15	Chester, Carl	QB	15	Flinn, Alex
WR	18	Benjamin, Kamdyn	RB	47	Harris, Rahjai
RB	23	Watkins, Anthony	WR	5	Sowell, Chase
TE	47	Hall, Ethan	OL	52	Moorer, Parker
WR	5	Presley, Braylin	OL	65	Hall, Dustyn
OL	51	Li'o Marks, Tautai	OL	73	Murphy, Owen
LB	54	Lopez, Cade	OL	74	Ergle, Hampton
OL	65	Burnett, Reynard	OL	76	Sacra, Jacob
OL	77	Bray, Bryce	TE	81	Riles, Desirrio
OL	79	Simpson, Darrell	WR	88	Hatfield, Jsi
Pos	##	DEFENSE	Pos	##	DEFENSE
Pos DE	## 0	DEFENSE Kopenski, Ben	Pos LB	## 11	DEFENSE Lewis, Jeremy
DE	0	Kopenski, Ben	LB	11	Lewis, Jeremy
DE DB	0 1	Kopenski, Ben Ray, Kendarin	LB LB	11 2	Lewis, Jeremy Davis, BJ
DE DB LB	0 1 24	Kopenski, Ben Ray, Kendarin Simon, Julien	LB LB S	11 2 21	Lewis, Jeremy Davis, BJ Huff, Jordan
DE DB LB DB	0 1 24 25	Kopenski, Ben Ray, Kendarin Simon, Julien Oliver, Jaise	LB LB S LB	11 2 21 22	Lewis, Jeremy Davis, BJ Huff, Jordan Edwards III, Michael
DE DB LB DB DL	0 1 24 25 32	Kopenski, Ben Ray, Kendarin Simon, Julien Oliver, Jaise Malone, Vontroy	LB LB S LB DB	11 2 21 22 26	Lewis, Jeremy Davis, BJ Huff, Jordan Edwards III, Michael Brown-Murray, Isaiah
DE DB LB DB DL DB	0 1 24 25 32 39	Kopenski, Ben Ray, Kendarin Simon, Julien Oliver, Jaise Malone, Vontroy Hodge, Dayne	LB LB S LB DB DB	11 2 21 22 26 28	Lewis, Jeremy Davis, BJ Huff, Jordan Edwards III, Michael Brown-Murray, Isaiah Revel, Shavon
DE DB LB DB DL DB DB	0 1 24 25 32 39 4	Kopenski, Ben Ray, Kendarin Simon, Julien Oliver, Jaise Malone, Vontroy Hodge, Dayne Carlisle, Tyree	LB LB S LB DB DB DL	11 2 21 22 26 28 3	Lewis, Jeremy Davis, BJ Huff, Jordan Edwards III, Michael Brown-Murray, Isaiah Revel, Shavon Stephens, Chad
DE DB LB DB DL DB DB LB	0 1 24 25 32 39 4 40	Kopenski, Ben Ray, Kendarin Simon, Julien Oliver, Jaise Malone, Vontroy Hodge, Dayne Carlisle, Tyree Kulkin, Mitchell	LB LB S LB DB DB DL DB	11 2 21 22 26 28 3 4	Lewis, Jeremy Davis, BJ Huff, Jordan Edwards III, Michael Brown-Murray, Isaiah Revel, Shavon Stephens, Chad Wood, Julius

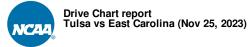
Tulsa

10-O'Keefe, Sean, 11-Jones, Demarco, 18-Slaba, Michael, 2-Rempert, Nick, 2-Cannady, Jehlen, 20-Tempest, Grayson, 23-Peters, Canon, 26-Neilsen, Zach, 29-Davies, Angus, 3-Jackson, Bill, 38-Murphy, Jair, 41-Hopkins, Dorian, 50-Strudwick, Connor, 50-Cantu, Gabe, 54-Young Bear, Walter, 56-Farniok, Will, 57-Herbert, Kai-Leon, 57-Hamden, Zaid, 6-Ford, Jordan, 61-Ringleb, Bennett, 72-Newhouse, Tai, 74-Jones, Jeremy, 8-Smith, Coleton, 82-Vaughn, Connor, 85-Ortega, Austin, 87-McGary, Luke, 88-Tryon, Bayne, 9-Williams, Kanion, 9-Kittleman, Stephen, 91-Meyer, Chase, 94-Lohrenz, Justin, 95-Jackson Jr., R.J.

East Carolina

0-Patterson, Jhari, 10-Watkins, Rico, 12-Larsen, Luke, 13-Spalding, Brock, 13-Doctor Jr., Eric, 14-Jackson, Antione, 15-Jones, Jonathan, 17-King, Devon, 20-Moss, Ty, 21-Gunn Jr., Marlon, 25-McKinstry, Kingston, 27-Nash, Dontavius, 3-Robinson, Kelan, 30-Bond, Javious, 33-Barker, Zakye, 34-Barker, Jackson, 35-Clark, Javion, 37-Edmonds, Kamarro, 40-Shuford, Jason, 41-Johnson Jr., DJ, 42-Davis, Julien, 46-Jacobs, Melvin, 49-Harper, Alex, 53-Ware, Suirad, 54-Wilson, Zion, 60-Poku, Emmanuel, 66-Foote, Isaiah, 7-Dankah, Samuel, 77-Stribling, Walter, 78-Pearce, Richard, 82-Garner, Jarett, 85-Ferguson, Antonio, 9-Savage, Tyler, 92-Mims, CJ, 94-McIver, Xavier, 95-Conrad, Andrew, 96-Trafford, Archer, 99-Marjan, Laith, 99-Lampley, J.D.





TULSA

			Drive Sta	rted		Drive I	Ended	Consu	med
Team	Qtr	Spot	Time	Obtained	Spot	Time	How lost	PI - Yds	TOP
TLS	1st	TLS25	15:00	Kickoff	ECU00	13:34	*TOUCHDOWN	4 - 75	01:26
TLS		TLS25	10:20	Kickoff	ECU28	05:13	Missed FG	9 - 47	05:07
TLS		TLS22	04:42	Kickoff	TLS26	03:12	Punt	3 - 4	01:30
TLS		ECU26	03:12	Punt	ECU00	01:54	*TOUCHDOWN	4 - 26	01:18
TLS		ECU45	00:25	Punt	ECU00	12:49	*TOUCHDOWN	6 - 45	02:36
TLS	2nd	TLS25	08:27	Kickoff	ECU43	03:27	Interception	11 - 32	05:00
TLS	3rd	TLS19	13:01	Punt	ECU10	09:16	*FIELD GOAL	8 - 71	03:45
TLS		TLS25	06:47	Interception	ECU08	03:15	*FIELD GOAL	8 - 67	03:32
TLS	4th	TLS32	12:04	Kickoff	TLS36	10:09	Punt	3 - 4	01:55
TLS		TLS44	08:06	Interception	TLS48	06:50	Punt	3 - 4	01:16
TLS		TLS17	03:18	Punt	TLS24	02:31	Downs	4 - 7	00:47
TLS		TLS33	02:24	Fumble	ECU19	00:01	*FIELD GOAL	11 - 48	02:23

Tulsa	Q1	Q2	Q3	Q4	H1	H2	Total
Time of possession	09:52	07:13	07:17	06:29	17:05	13:46	30:51
3rd down conversions	2-4	2-3	0-2	3-6	4-7	3-8	7-15
Average field position	TLS40	TLS25	TLS22	TLS32	TLS38	TLS28	TLS33
4th down conversions	0-0	0-0	0-0	0-1	0-0	0-1	0-1

EAST CAROLINA

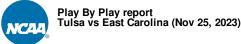
			Driv	e Started			Drive En	ded	Cons	umed
Team	Qtr	Spot	Time	Ob	tained	Spot	Time	How lost	PI - Yds	TOP
ECU	1st	ECU25	13:34	K	ickoff	TLS00	10:20	*TOUCHDOWN	6 - 75	03:14
ECU		TLS40	05:13	FieldG	oalMissed	TLS00	04:48	*TOUCHDOWN	1 - 40	00:25
ECU		ECU29	01:50	K	ickoff	ECU24	00:25	Punt	35	01:25
ECU	2nd	ECU22	12:44	K	ickoff	TLS00	08:27	*TOUCHDOWN	9 - 78	04:17
ECU		ECU28	03:27	Inter	rception	TLS12	00:02	*FIELD GOAL	7 - 60	03:25
ECU	3rd	ECU24	14:50	K	ickoff	ECU31	13:01	Punt	3 - 7	01:49
ECU		ECU30	09:10	K	ickoff	ECU46	06:47	Interception	5 - 16	02:23
ECU		ECU25	03:15	K	ickoff	TLS09	12:12	*FIELD GOAL	11 - 66	06:03
ECU	4th	ECU17	10:09	F	Punt	TLS47	08:06	Interception	5 - 36	02:03
ECU		ECU19	06:50	F	Punt	ECU44	03:18	Punt	6 - 25	03:32
ECU		TLS24	02:31	D	owns	TLS33	02:24	Fumble	19	00:07
East Caro	olina			Q1	Q2	Q3	Q4	H1	H2	Total
Time of po	ossession			05:08	07:47	07:43	08:31	12:55	16:14	29:09
3rd down o	conversion	S		0-1	0-2	2-4	1-3	0-3	3-7	3-10
Average fi	ield positio	n		ECU38	ECU25	ECU26	ECU37	ECU33	ECU32	ECU32
4th down o	conversion	S		0-0	1-1	0-0	0-0	1-1	0-0	1-1





			Drive	Started		Drive	Ended	Consu	ned
Team	Qtr	Spot	Time	Obtained	Spot	Time	How lost	PI - Yds	TOP
TLS	1st	TLS25	15:00	Kickoff	ECU00	13:34	*TOUCHDOWN	4 - 75	01:26
ECU		ECU25	13:34	Kickoff	TLS00	10:20	*TOUCHDOWN	6 - 75	03:14
TLS		TLS25	10:20	Kickoff	ECU28	05:13	Missed FG	9 - 47	05:07
ECU		TLS40	05:13	FieldGoalMissed	TLS00	04:48	*TOUCHDOWN	1 - 40	00:25
TLS		TLS22	04:42	Kickoff	TLS26	03:12	Punt	3 - 4	01:30
TLS		ECU26	03:12	Punt	ECU00	01:54	*TOUCHDOWN	4 - 26	01:18
ECU		ECU29	01:50	Kickoff	ECU24	00:25	Punt	35	01:25
TLS		ECU45	00:25	Punt	ECU00	12:49	*TOUCHDOWN	6 - 45	02:36
ECU	2nd	ECU22	12:44	Kickoff	TLS00	08:27	*TOUCHDOWN	9 - 78	04:17
TLS		TLS25	08:27	Kickoff	ECU43	03:27	Interception	11 - 32	05:00
ECU		ECU28	03:27	Interception	TLS12	00:02	*FIELD GOAL	7 - 60	03:25
ECU	3rd	ECU24	14:50	Kickoff	ECU31	13:01	Punt	3 - 7	01:49
TLS		TLS19	13:01	Punt	ECU10	09:16	*FIELD GOAL	8 - 71	03:45
ECU		ECU30	09:10	Kickoff	ECU46	06:47	Interception	5 - 16	02:23
TLS		TLS25	06:47	Interception	ECU08	03:15	*FIELD GOAL	8 - 67	03:32
ECU		ECU25	03:15	Kickoff	TLS09	12:12	*FIELD GOAL	11 - 66	06:03
TLS	4th	TLS32	12:04	Kickoff	TLS36	10:09	Punt	3 - 4	01:55
ECU		ECU17	10:09	Punt	TLS47	08:06	Interception	5 - 36	02:03
TLS		TLS44	08:06	Interception	TLS48	06:50	Punt	3 - 4	01:16
ECU		ECU19	06:50	Punt	ECU44	03:18	Punt	6 - 25	03:32
TLS		TLS17	03:18	Punt	TLS24	02:31	Downs	4 - 7	00:47
ECU		TLS24	02:31	Downs	TLS33	02:24	Fumble	19	00:07
TLS		TLS33	02:24	Fumble	ECU19	00:01	*FIELD GOAL	11 - 48	02:23



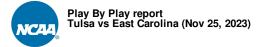


1 -+ ---o rt

1st Quarter East Carolina wins toss and defers; TLS will receive; ECU will defend West end-zone.	
#99 L.Marjan kickoff 65 yards to the TLS00, Touchback. Tulsa drive starts at 15:00	
1-10 TLS25 No Huddle-Shotgun #23 A.Watkins rush middle for 46 yards gain to the ECU29 (#28 S.Revel; #22 M.Edwards III), 1ST DOWN.	R1
 1-10 ECU29 No Huddle-Shotgun #11 K.Francis pass incomplete deep middle to #5 B.Presley. 2-10 ECU29 No Huddle-Shotgun #23 A.Watkins rush right for 2 yards loss to the ECU31 (#2 B.Davis; #92 C.Mims). 3-12 ECU31 No Huddle-Shotgun #11 K.Francis pass complete deep left to #18 K.Benjamin for 31 yards to the ECU00 TOUCHDOWN, clock 13:34, 1ST DOWN. 	P2
ECU03 #91 C.Meyer kick attempt failed (H: #9 S.Kittleman, LS: #85 A.Ortega). Tulsa 6, East Carolina 0.	
4 plays, 75 yards, 01:26	
#91 C.Meyer kickoff 50 yards to the ECU15 fair catch by #88 J.Hatfield at ECU15. East Carolina drive starts at 13:34	
 1-10 ECU25 PENALTY ECU False Start (#52 P.Moorer) 5 yards from ECU25 to ECU20. NO PLAY. 1-15 ECU20 No Huddle-Shotgun #15 A.Flinn rush left for 8 yards gain to the ECU28 (#1 K.Ray). 2-7 ECU28 No Huddle-Shotgun #15 A.Flinn pass complete short middle to #5 C.Sowell for 22 yards to the ECU50 (#4 T.Carlisle; #39 D.Hodge), 1ST DOWN. 	P1
 1-10 TLS50 No Huddle-Shotgun #47 R.Harris rush middle for 5 yards gain to the TLS45 (#4 T.Carlisle; #39 D.Hodge). 2-5 TLS45 No Huddle-Shotgun #47 R.Harris rush left for 41 yards gain to the TLS04 (#39 D.Hodge), out of bounds, 1ST DOWN. 1-G TLS04 No Huddle #47 R.Harris rush middle for 0 yards to the TLS04 (#99 E.Rogers; #24 J.Simon). 2-G TLS04 No Huddle-Shotgun #15 A.Flinn pass complete short middle to #1 J.Johnson for 4 yards to the TLS00 TOUCHDOWN, clock 10:20. 	R2
TLS03 #95 A.Conrad kick attempt good (H: #96 A.Trafford, LS: #49 A.Harper).	,
Tulsa 6, East Carolina 7. 6 plays, 75 yards, 03:14	
PENALTY TLS Roughing The Passer 15 yards from ECU35 to ECU50. NO PLAY.	
#99 L.Marjan kickoff 50 yards to the TLS00, Touchback. Tulsa drive starts at 10:20	
1-10 TLS25 No Huddle-Shotgun #23 A.Watkins rush middle for 22 yards gain to the TLS47 (#28 S.Revel), 1ST DOWN.	R3
 1-10 TLS47 No Huddle-Shotgun #23 A.Watkins rush middle for 1 yard gain to the TLS48 (#4 J.Wood; #6 T.Jackson). 2-9 TLS48 No Huddle-Shotgun #11 K.Francis pass complete short middle to #87 L.McGary for 22 yards to the ECU30 QB hurried by #99 J.Lampley (#2 B.Davis; #21 J.Huff), 1ST DOWN. 	P4
 1-10 ECU30 No Huddle-Shotgun #3 B.Jackson rush middle for 2 yards gain to the ECU28 (#22 M.Edwards III). 2-8 ECU28 No Huddle-Shotgun #11 K.Francis pass complete short left to #15 C.Chester for 10 yards to the ECU18 (#22 M.Edwards III; #14 A.Jackson), 1ST DOWN. 	P5
 1-10 ECU18 No Huddle-Shotgun #3 B.Jackson rush middle for 1 yard loss to the ECU19 (#99 J.Lampley). 2-11 ECU19 No Huddle-Shotgun #11 K.Francis pass incomplete short right to #47 E.Hall broken up by #6 T.Jackson. 3-11 ECU19 No Huddle-Shotgun #11 K.Francis rush middle for 15 yards gain to the ECU04, End Of Play PENALTY TLS UNR: Unnecessary Roughness (#77 B.Bray) 12 yards from ECU19 to ECU31. NO PLAY. 3-23 ECU31 No Huddle-Shotgun #23 A.Watkins rush middle for 3 yards gain to the ECU28 (#2 B.Davis; #4 J.Wood). 	
4-20 ECU28 #91 C.Meyer field goal attempt from 46 yards NO GOOD blocked by #28 S.Revel (H: #9 S.Kittleman, LS: #85 A.Ortega), clock 05:13 recovered by ECU #11 J.Lewis at ECU33 #11 J.Lewis return 27 yards to the TLS40, End Of Play. 9 plays, 47 yards, 05:07	
East Carolina drive starts at 05:13 1-10 TLS40 No Huddle-Shotgun #15 A.Flinn pass complete deep middle to #81 D.Riles for 35 yards to the TLS05 (#9 K.Williams)	
PENALTY ECU Holding (#76 J.Sacra) 10 yards from TLS40 to TLS50. NO PLAY.	
1-20 TLS50 No Huddle-Shotgun #47 R.Harris rush left for 50 yards gain to the TLS00 TOUCHDOWN, clock 04:48, 1ST DOWN. TLS03 #95 A.Conrad kick attempt good (H: #96 A.Trafford, LS: #49 A.Harper). Tulsa 6, East Carolina 14.	R3
1 plays, 40 yards, 00:25	,
#99 L.Marjan kickoff 57 yards to the TLS08 #6 J.Ford return 14 yards to the TLS22 (#27 D.Nash). Tulsa drive starts at 04:42	
1-10 TLS22 No Huddle-Shotgun #6 J.Ford rush middle for 1 yard loss to the TLS21 (#11 J.Lewis). 2-11 TLS21 No Huddle-Shotgun #11 K.Francis pass complete short right to #6 J.Ford for 5 yards to the TLS26 (#11 J.Lewis).	
3-6 TLS26 No Huddle-Shotgun #11 K.Francis pass incomplete short left to #18 K.Benjamin.	
4-6 TLS26 #29 A.Davies punt 52 yards to the ECU22 #88 J.Hatfield return 4 yards to the ECU22 fumbled by #88 J.Hatfield at ECU22 forced by #39 D.Hodge recovered by TLS #9 K.Williams at ECU26, End Of Play. 3 plays, 4 yards, 01:30	
Tulsa drive starts at 03:12	
 1-10 ECU26 No Huddle-Shotgun #23 A.Watkins rush left for 2 yards gain to the ECU24 (#99 J.Lampley; #2 B.Davis). 2-8 ECU24 No Huddle-Shotgun #11 K.Francis pass complete short right to #15 C.Chester for 9 yards to the ECU15, out of bounds at ECU15, 1ST DOWN. 	P6
 1-10 ECU15 No Huddle-Shotgun #11 K.Francis pass incomplete short left to #18 K.Benjamin. 2-10 ECU15 No Huddle-Shotgun #11 K.Francis pass complete short middle to #87 L.McGary for 15 yards to the ECU00 TOUCHDOWN, clock 01:54, 1ST DOWN. 	P7
ECU03 #91 C.Meyer kick attempt good (H: #9 S.Kittleman, LS: #85 A.Ortega). Tulsa 13, East Carolina 14.	
4 plays, 26 yards, 01:18]
#18 M.Slaba kickoff 51 yards to the ECU14 #88 J.Hatfield return 15 yards to the ECU29 (#8 C.Smith). East Carolina drive starts at 01:50 1-10 ECU29 No Huddle-Shotgun #15 A Flinn sacked for loss of 4 yards to the ECU25 (#24 J.Simon).	

1-10 ECU29 No Huddle-Shotgun #15 A.Flinn sacked for loss of 4 yards to the ECU25 (#24 J.Simon).
2-14 ECU25 No Huddle-Shotgun #47 R.Harris rush middle for 1 yard loss to the ECU24 (#57 Z.Hamden; #94 J.Lohrenz).

POWERED BY genius sports



3-15 ECU24 No Huddle-Shotgun #15 A.Flinn pass incomplete short middle to #5 C.Sowell.

4-15 ECU24 #12 L.Larsen punt 21 yards to the ECU45, out of bounds at ECU45. 3 plays, -5 yards, 01:25

Tulsa drive starts at 00:25

1-10 ECU45 No Huddle-Shotgun #23 A.Watkins rush middle for 1 yard gain to the ECU44 (#94 X.McIver; #4 J.Wood). (12:56) Timeout by TLS.

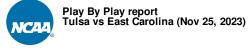
		Time		1st D	owns		Conve	ersions			
Summary	Score	Poss	R	Р	Х	Т	3rd	4td	Rushing	Passing	Penalties
Tulsa	13	09:52	2	5	0	7	1-3	0-0	10-73	6-10-0-92	2-27
East Carolina	14	05:08	2	1	0	3	0-1	0-0	7-99	2-3-0-26	2-15





FIRST DOWNS 7 3 RUSH ES-YARDS (NET) 0.73 7.99 Passes Orp, Art. Int 6.10.0 2.3.0 Passes Orp, Art. Int 6.10.0 0.12.5 Fund Returns- Yards 0.0 0.12.5 Fund Returns- Yards 0.0 1.4 Kick Art. Markands 1.44 1.15.2 Punt Returns- Yards 0.0 1.21.0 Kick Art. Markands 2.27 1.21.0 1.21.0 Possession Time 2.27 2.27 0.0 1.21.0 Possession Time 2.27 0.0 0.0 1.21.0 Standards 7.73 2.0 2.27 0.0 1.21.0 Possession Time 0.0 0.0 0.0 0.0 1.21.0 0.0 Rushing No. Gain No. No. 0.0 0.0 1.22.0 1.22.0 1.22.0 1.22.0 Passing No. Yards TO Long No. No.<	FIRST QUARTER									TLS				ECU			
RusHes-YARDs (NET) 92 7-89 92 26 Passion (np-ktm VDs (NET) 92 26 Passion (np-ktm VDs (NET) 92 92 92 Passion (np-ktm VDs (NET) 92 92 <th colspan<="" td=""><td>Score</td><td></td><td></td><td></td><td></td><td></td><td></td><td></td><td></td><td></td><td></td><td></td><td></td><td></td><td></td><td></td></th>	<td>Score</td> <td></td>	Score															
PASSING YDS (NET) 92 26 Passes Omp-Att-Int 6-10-0 2-3-0 Passes Omp-Att-Int 6-10-0 0-0 Pumble Returns-Yands 0-0 1-4 Fumble Returns-Yands 0-0 1-4 Pumble Returns-Yands 0-0 1-14 1-15 Pumble Returns-Yands 0-0 1-14 1-15 Pumble Network-Yands 0-0 1-14 1-15 Pumble Notion-Returns-Yands 0-0 1-14 1-15 Pumble Notion-Returns-Yands 0-0 1-14 1-15 Pumble Notion-Raty Raty 1-14 1-15 0-0 1-14 Passes Norm Time 2-27 2-15 0-0 0-0 0-0 Red-Zone Scores-Chances 0-0 1-0 0-0	FIRST DOWNS									7				3			
Passes Cmp-Altinin 6-10-0 2-3-0 TOTAL OPFENSE PLAYS-YARDS 20-165 10-125 TOTAL OPFENSE PLAYS-YARDS 0-0 0-0 -0-0 Punt Returns-Yards 0-0 0-0 -1-4 -1-14 -1-15 Interception Returns-Yards 0-0 1-21.0 -1-21.	RUSHES-YARDS (NE	T)							1	0-73				7-99			
TOTAL OFFENSE PLAYS-YARDS 0-0-10 0-0 0-0 0-0 1-14 0-0 1-14 1-15 0-0 0-0 0-0 0-0 1-12 0-0 0-0 1-12 0-0 0-0 1-12 0-10 0-10 Paralites-Yards 0-10 0-0 THI-SOME Conversions 0 of 0 2-15 TULSA 2-3 0 of 0 2-3 THI-SOME Conversions 2-3 1-1 Fasing CA-I YM Z 2-3 Anthory Moc Coarle South colspan="2">South colspan="2" Sout	PASSING YDS (NET)									92				26			
O-0 0-0 0-0 0-0 0-0 0-0 0-0 0-0 0-0 0-0 0-0 0-0 0-0 0-0 0-0 0-0 0-0 0-	Passes Cmp-Att-Int								6	10-0				2-3-0)		
Punt Returns Yards 0.0 1.4 1.4 Kickoff Returns Yards 0.0 1.1 0.0	TOTAL OFFENSE PL	AYS-YA	RDS						20)-165				10-12	5		
Kick off Returns-Yards1-141-15Unite Counter Avg ()1-1501-15Punitis Vande-Yards0.121.01-15Punitis Vande-Yards0.121.00.121.0Paralities Yards0.011-15Paralities Yards0.011.21.0Possession Time09:520.01Total Conservations0.010.01Factores Conservations1.15Factores Conservations0.010.01Total Conservations0.010.01Factores Conservations1.150.01Factores Conservations0.010.01Total Conservations7.00.01Factores Conservations1.150.011.010.010.01Paralities Yards0.010.01Factores Conservations1.150.011.010.010.01Paralities Yards0.010.01Paralities Yards7.0 <td cols<="" td=""><td>Fumble Returns-Yards</td><td></td><td></td><td></td><td></td><td></td><td></td><td></td><td></td><td>0-0</td><td></td><td></td><td></td><td>0-0</td><td></td><td></td></td>	<td>Fumble Returns-Yards</td> <td></td> <td></td> <td></td> <td></td> <td></td> <td></td> <td></td> <td></td> <td>0-0</td> <td></td> <td></td> <td></td> <td>0-0</td> <td></td> <td></td>	Fumble Returns-Yards									0-0				0-0		
ntarception Returns-Yards 0.0 0.00 1.52.0 1.21.0 Punts (Mumber-Avg) 1.22.0 1.21.0 Penalties-Yards 2.27 2.215 0.010 0.010 0.010 Provide Scores-Chances 0.010 0.010 0.010 TULSA Eastrone TD Like Ming No. Gain Loss Net TD Like Ming No. Cain No. TO Like Ming No. TO Like Ming No. Raining I AIR No. Yate TD Like Ming No. No.<	Punt Returns-Yards									0-0				1-4			
Punts (Number-Avg) 1-21.0 1-21.0 Fundes-Lost 0-0 1-1 Poalaties-Vards 2-27 2-15 Poasession Time 09:52 05:08 Poath-Down Conversions 0 of 0 0 of 1 Red-Zone Scores-Chances 2-27 0 of 0 1-0 Rushing No. Rain No. Raka No. 1-1 0 2 1-1 1-0 1-1 0 1-1 1-0 1-1 <td>Kickoff Returns-Yards</td> <td></td> <td></td> <td></td> <td></td> <td></td> <td></td> <td></td> <td></td> <td>-14</td> <td></td> <td></td> <td></td> <td>1-15</td> <td></td> <td></td>	Kickoff Returns-Yards									-14				1-15			
0-0 1-1 2-27 2-15 Possession Time 00-0 1 Possession Time 00-0 1-1 Possession Time 00-0 1 Possession Time 00 d 0 0 0 0 0 0 0 0 0 0 0 0 0 0 0 0 1 1 1 0 0 0 0 0 0 0 0 0 1 1 1 1 1 1 1 1 1 1 1 1 1 1 1 1 1	Interception Returns-Y	ards								0-0				0-0			
Paralities -Yards 2.27 2.15 Possession Time 00:52 00:50 Possession Time 00:50 0:50 0 <t< td=""><td>Punts (Number-Avg)</td><td></td><td></td><td></td><td></td><td></td><td></td><td></td><td>1-</td><td>52.0</td><td></td><td></td><td></td><td>1-21.</td><td>0</td><td></td></t<>	Punts (Number-Avg)								1-	52.0				1-21.	0		
Possession Time 09:52 05:08 Third-Down Conversions 0 of 1 0 of 1 0 of 1 0 Red-Zone Scores Chances TULSA 2.3 1.1 0	Fumbles-Lost									0-0				1-1			
1 of 3 0 of 1 Fourth-Down Conversions 0 of 0 0 of 0 10 0 of 0 0 of 0 CA 10 0 of 0 0 of 0 Rat-Financia Conversions 0 of 0 0 of 0 0 of 0 THICAL CA Values <	Penalties-Yards								2	2-27				2-15			
O d 0 0 d 0 0 d 0 Call Call	Possession Time								0	9:52				05:08	3		
2.3 1.1 Exaction of the transmitted of the transm	Third-Down Conversion	าร							1	of 3				0 of	1		
TULSJ Eaching No. Gain Loss Ne TD Lg Ard Anthony Watkins 7 75 2 7 0 46 10.4 Bill Jackson 2 2 1 10 0 46 10.4 Jordan Ford 1 0 1 -1 0 0 -1.0 Passing C-A-I Yds TD Long Sack Kirk Francis 6-10-0 92 2 31 0 40 20 20 1 22 1 Receiving TAR No. YAC YAC 10 20 20 1 22 1 40 22 1 40 22 1 40 20 2 1 40 20	Fourth-Down Conversion	ons							0	of 0				0 of ()		
Rushing No. Gain Loss Net TD Lg Avg Anthony Watkins 7 75 2 73 0 46 10.4 Rahjai Harris 5 96 1 95 1 50 19 Bill Jackson 2 2 1 1 0 2 0.5 Alex Flinn 2 8 4 4 0 8 2 Jordan Ford 1 0 1 -1 0 -1.0 Passing C-AI Yds TD Long Sack Receiving TAR No. Yards YAC TD Long Alex Flinn 2-30 26 1 22 1 Raeceiving TAR No. YAC TD Long Alex Flinn 2-30 26 1 22 1 Dava Alex Flinn 2-30 26 1 22 1 Dava Alex Flinn 2-30 26 1 22 1 <td>Red-Zone Scores-Cha</td> <td>nces</td> <td></td> <td></td> <td></td> <td></td> <td></td> <td></td> <td></td> <td>2-3</td> <td></td> <td></td> <td></td> <td>1-1</td> <td></td> <td></td>	Red-Zone Scores-Cha	nces								2-3				1-1			
Anthony Watkins 7 75 2 73 0 46 10.4 Bill Jackson 2 2 1 1 0 2 0.5 Jordan Ford 1 0 1 -1 0 0 -1.0 Passing C-A-I Yds TD Long Sack Kik Francis 6-10-0 92 2 31 0 Alex Flinn 2.3 2.6 1 22 1 Long Sack Kik Francis 6-10-0 92 2 31 0 Alex Flinn 2.3-0 26 1 22 1 2.2 1 2.2 1 0 2.2 1 2.2 1 0 0 2.2 1 0 0 2.2 1 0 0 2.2 1 0 0 2.2 1 0 0 2.2 1 0 0 2.2 1 0 0 2.2 1 0 0 2.2 1 0 0 0 0 0 0 0			TUL	SA						EAS	ST CA	ROLINA					
Bill Jackson 2 2 1 1 0 2 0.5 Jordan Ford 1 0 1 -1 0 0 -1.0 Passing C-AI Yds TD Long Sack Kirk Francis 6-10-0 92 2 31 0 Receiving TAR No. Yards Ydrs TD Long Like McGary 2 2 37 26 1 22 1 26 1 22 1 20 21 21 21 22 1 22<	Rushing	No.	Gain	Loss	Net	TD	Lg	Avg	Rushing	No.	Gain	Loss	Net	TD	Lg	Av	
Audram Ford 1 0 1 -1 0 0 -1.0 Passing C-A-I Yds TD Long Sack Receiving TAR No. Yards YAC TD Long Luke McGary 2 2 37 26 1 22 1 Chard Sard TAR No. Yards YAC TD Long Luke McGary 2 2 37 26 1 22 1 Chard Sard TB No. Yards YAC TD Long Jordan Ford 1 3 3 1 1 3 Jordan Ford 1 5 5 0 5 Punt Returns No. Yards TD Long Jordan Ford 1 14 0 14 Dayne Hodge 2-2 0.0 0.0 10.0 10.0 Jordan Ford 1 14 0.0 <td>Anthony Watkins</td> <td>7</td> <td>75</td> <td>2</td> <td>73</td> <td>0</td> <td>46</td> <td>10.4</td> <td>Rahjai Harris</td> <td>5</td> <td>96</td> <td>1</td> <td>95</td> <td>1</td> <td>50</td> <td>19</td>	Anthony Watkins	7	75	2	73	0	46	10.4	Rahjai Harris	5	96	1	95	1	50	19	
Passing C-A-I Yds TD Long Sack Kirk Francis 6-10-0 92 2 31 0 Receiving TAR No. Yards YAC TD Long Luke McGary 2 2 37 26 1 22 1 22 1 22 10 0 22 Carl Chester 2 2 37 26 1 22 1 22 1 22 10 0 22 Carl Chester 2 2 19 2 0 10 1 31 1 31 31 1 31 <t< td=""><td>Bill Jackson</td><td>2</td><td>2</td><td>1</td><td>1</td><td>0</td><td>2</td><td>0.5</td><td>Alex Flinn</td><td>2</td><td>8</td><td>4</td><td>4</td><td>0</td><td>8</td><td>2.</td></t<>	Bill Jackson	2	2	1	1	0	2	0.5	Alex Flinn	2	8	4	4	0	8	2.	
Kirk Francis 6-10-0 92 2 31 0 Receiving TAR No. Yards YAC TD Long Luke McGary 2 2 37 26 1 22 1 Receiving TAR No. Yards YAC TD Long Luke McGary 2 2 37 26 1 22 1 22 10 0 22 Carl Chester 2 2 19 2 0 10 1 4 0 1 4 Jordan Ford 1 1 5 5 0 5 Punt Returns No. Yards TD Long Jordan Ford 1 14 0 14 1 4 0 4 Mick Returns No. Yards TD Long Jsi Hatfield 1 4 0 4 Jordan Ford 1 14 0 14 15 0 15 Tackles UA-A Total Sacks TFL	Jordan Ford	1	0	1	-1	0	0	-1.0									
Receiving TAR No. Yards YAC TD Long Luke McGary 2 2 37 26 1 22 10 0 22 10 0 22 10 0 22 10 0 22 10 0 22 10 0 22 10 0 22 10 0 22 10 0 22 10 0 22 10 0 22 10 0 1 4 0 1 4 0 1 4 0 1 4 0 1 4 0 1 4 0 1 4 0 1 4 0	Passing	C-A-	-1	Yds	TD	Lon	g	Sack	Passing	C-A-	I Y	′ds T	D	Long	3	Sack	
John Median John Median <thjohn median<="" th=""> <thjohn median<="" th=""></thjohn></thjohn>	Kirk Francis	6-10-	-0	92	2	31		0	Alex Flinn	2-3-0)	26 ·	1	22		1	
Carl Chester 2 2 19 2 0 10 Kamdyn Benjamin 3 1 31 1 1 31 Jordan Ford 1 1 5 5 0 5 Punting No. Yds Avg Long TB Angus Davies 1 52 52.0 52 0 0 Punt Returns No. Yards TD Long Jordan Ford 1 14 0 14 Jordan Ford 1 14 0 14 Dayne Hodge 2.2 4 0.0 14 Julien Simon 1.1 2 1.0 1.0 Julien Simon 1.1 2 0.0 0.0 Julien Simon 1.1 2 0.0 0.0 Julien Simon 1.1 2 0.0 0.0 Julien Simon 1.1 0.1 0.0 0.0 Julien Simon 0.2	Receiving	TAR	No.	Yards	Y	AC	TD	Long	Receiving	TAR	No.	Yards	YA	C	TD	Long	
Kamdyn Benjamin 3 1 31 1 1 31 Jordan Ford 1 1 5 5 0 5 Punting No. Yds Avg Long TB Hunting No. Yds Avg Long In20 TB Angus Davies 1 52 52.0 52 0 0 Punting No. Yards TD Long Kick Returns No. Yards TD Long Jsi Hatfield 1 4 0 4 Jordan Ford 1 14 0 14 15 0 15 Jordan Ford 1 14 0 14 15 0 15 Jordan Ford 1 14 0 14 16 16 15 0 15 Julies Modge 2-2 4 0.0 0.0 0.0 0.0 0.0 0.0 0.0 0.0 0.0 0.0 0.0 0.0 0.0 0.0 0.0 0.0 0.0 0.0 0.0	Luke McGary	2	2	37	2	6	1	22	Chase Sowell	2	1	22	1(0	0	22	
No. Yds Avg Long In20 TB Angus Davies 1 52 52.0 52 0 0 Punt agus Davies 1 52 52.0 52 0 0 Punt Returns No. Yards TD Long Kick Returns No. Yards TD Long Jordan Ford 1 14 0 14 Dayne Hodge 2-2 4 0.0 10.0 Julien Simon 1-1 2 10.0 0.0 Michael Edwards III 1-2 3 0.0 0.0 Quit Time Scoring Play 1 0.0 0.0 0.0 Michael Edwards III 1-2 3 0.0 0.0 Tit 13:34 TLS - #18 K.Benjamin 31 vd pass from #11 K.Francis (#91 C.Meyer kick missed), 4-75, 01:26 5 5 6 1s: 04:48 ECU - #47 R.Harris 50 vd rush (#95 A.Conrad kick), 1-40, 00:25 5 5 5 5 5 5	Carl Chester	2	2	19	2	2	0	10	Jaylen Johnson	1	1	4	C)	1	4	
Punting No. Yds Avg Long In20 TB Angus Davies 1 52 52.0 52 0 0 Luke Larsen 1 21 21.0 21 0 0 Punt Returns No. Yards TD Long Punt Returns No. Yards TD Long Kick Returns No. Yards TD Long Jai Hatfield 1 4 0 0 6 5 5 5 5 5 <td< td=""><td>Kamdyn Benjamin</td><td>3</td><td>1</td><td>31</td><td>1</td><td>1</td><td>1</td><td>31</td><td></td><td></td><td></td><td></td><td></td><td></td><td></td><td></td></td<>	Kamdyn Benjamin	3	1	31	1	1	1	31									
Angus Davies 1 52 52.0 52 0 0 Punt Returns No. Yards TD Long Luke Larsen 1 21 21.0 21 0 00 Kick Returns No. Yards TD Long Jai Hatfield 1 4 0 4 Jordan Ford 1 14 0 14 0 14 0 14 0 14 0 14 0 14 0 14 0 14 0 14 0 14 0 14 0 14 0 14 0 14 0 15 0 15 Jordan Ford 1 14 0 14 0 14 15 0 15 Dayne Hodge 2-2 4 0.0 0.0 0.0 100 1.0 1.0 1.0 1.0 1.0 1.0 1.0 1.0 1.0 1.0 1.0 1.0 1.0 1.0 0.0 0.0 0.0 0.0 0.0 0.0 0.0 <	Jordan Ford	1	1	5	Ę	5	0	5									
Punt Returns No. Yards TD Long Kick Returns No. Yards TD Long Jsi Hatfield 1 4 0 4 Kick Returns No. Yards TD Long Jsi Hatfield 1 4 0 4 Jordan Ford 1 14 0 14 Kick Returns No. Yards TD Long Jordan Ford 1 14 0 14 Kick Returns No. Yards TD Long Jai Hatfield 1 15 0 15 Tackles UA-A Total Sacks TFL BJ Davis 0-4 4 0.0 0.5 Julius Wood 0-3 3 0.0 0.0 0.0 No. Michael Edwards III 1-2 3 0.0 0.0 0.0 0.0 No. Yards Mo. Yards Mo. Yards No. Yards Yards Yards Yards Yards Yards	Punting	No.	Yds	Avg	Lor	ng	In20	тв	Punting	No.	Yds	Avg	Lon	g	In20	Т	
Kick Returns No. Yards TD Long Jordan Ford 1 14 0 14 Tackles UA-A Total Sacks TFL Dayne Hodge 2-2 4 0.0 0.0 Julien Simon 1-1 2 1.0 1.0 Tyree Carlisle 0-2 2 0.0 0.0 Coleton Smith 1-0 1 0.0 0.0 1st 13:34 TLS - #18 K.Benjamin 31 yd pass from #11 K.Francis (#91 C.Meyer kick missed), 4-75, 01:26 0-4 1st 10:20 ECU - #11 J.Johnson 4 yd pass from #15 A.Flinn (#95 A.Conrad kick), 6-75, 03:14 0-1	Angus Davies	1	52	52.0	52	2	0	0	Luke Larsen	1	21	21.0	21		0	0	
Kick Returns No. Yards TD Long Jordan Ford 1 14 0 14 Jsi Hatfield 1 15 0 15 Tackles UA-A Total Sacks TFL Jsi Hatfield 1 15 0 15 Dayne Hodge 2-2 4 0.0 0.0 1.0 Julien Simon 1-1 2 1.0 1.0 Julius Wood 0-3 3 0.0 0.0 Tyree Carlisle 0-2 2 0.0 0.0 0.0 Michael Edwards III 1-2 3 0.0 0.0 0.0 0.0 J.D. Lampley 1-1 2 0.0 0	Punt Returns	No.		Yards		TD	L	.ong	Punt Returns	No.		Yards	-	ГD	L	ong	
Jordan Ford 1 14 0 14 Tackles UA-A Total Sacks TFL Dayne Hodge 2-2 4 0.0 0.0 Julien Simon 1-1 2 1.0 1.0 Tyree Carlisle 0-2 2 0.0 0.0 Michael Edwards III 1-2 3 0.0 0.0 Coleton Smith 1-0 1 0.0 0.0 Michael Edwards III 1-2 3 0.0 0.0 Ist 13:34 TLS - #18 K.Benjamin 31 yd pass from #11 K.Francis (#91 C.Meyer kick missed), 4-75, 01:26 V-I V-I 1st 04:48 ECU - #47 R.Harris 50 yd rush (#95 A.Conrad kick), 1-40, 00:25 6-7 6-7									Jsi Hatfield	1		4		0		4	
Tack Ies UA-A Total Sacks TFL Day re Hodge 2-2 4 0.0 0.0 BJ Davis 0-4 4 0.0 0.5 Julier Simon 1-1 2 1.0 1.0 Julius Wood 0-3 3 0.0 0.0 Tyree Carlisle 0-2 2 0.0 0.0 Michael Edwards III 1-2 3 0.0 0.0 Coletor Smith 1-0 1 0.0 0.0 JL Lampley 1-1 2 0.0 0.0 At 13:34 TLS - #18 K.Benjamin 31 yd pass from #11 K.Francis (#91 C.Meyer kick missed), 4-75, 01:26 5 5 5 5 1st 13:34 TLS - #18 K.Benjamin 31 yd pass from #15 A.Flinn (#95 A.Conrad kick), 1-40, 00:25 5	Kick Returns	No.		Yards		TD	L	ong	Kick Returns	No.		Yards	-	ГD	L	ong	
Tack Ies UA-A Total Sacks TFL Day re Hodge 2-2 4 0.0 0.0 BJ Davis 0-4 4 0.0 0.5 Julier Simon 1-1 2 1.0 1.0 Julius Wood 0-3 3 0.0 0.0 Tyree Carlisle 0-2 2 0.0 0.0 Michael Edwards III 1-2 3 0.0 0.0 Coletor Smith 1-0 1 0.0 0.0 JL Lampley 1-1 2 0.0 0.0 At 13:34 TLS - #18 K.Benjamin 31 yd pass from #11 K.Francis (#91 C.Meyer kick missed), 4-75, 01:26 5 5 5 5 1st 13:34 TLS - #18 K.Benjamin 31 yd pass from #15 A.Flinn (#95 A.Conrad kick), 1-40, 00:25 5		1		14		0		14	Jsi Hatfield	1		15		0		15	
Dayne Hodge 2-2 4 0.0 0.0 BJ Davis 0-4 4 0.0 0.5 Julien Simon 1-1 2 1.0 1.0 Julius Wood 0-3 3 0.0 0.0 Tyree Carlisle 0-2 2 0.0 0.0 Michael Edwards III 1-2 3 0.0 0.0 Coleton Smith 1-0 1 0.0 0.0 J.D. Lampley 1-1 2 0.0 1.0 Qtr Time Scoring Play V-I 2 0.0 1.0 2 0.0 0.0 1st 13:34 TLS - #18 K.Benjamin 31 yd pass from #11 K.Francis (#91 C.Meyer kick missed), 4-75, 01:26 6-0 6-0 1st 04:48 ECU - #1 J.Johnson 4 yd pass from #15 A.Flinn (#95 A.Conrad kick), 6-75, 03:14 6-7 6-7 1st 04:48 ECU - #47 R.Harris 50 yd rush (#95 A.Conrad kick), 1-40, 00:25 6-1	Jordan Ford			Total	:					UA-	A		ę	Sacks			
Julien Sinon 1-1 2 1.0 1.0 Julius Wood 0-3 3 0.0 0.0 Tyree Carlisle 0-2 2 0.0 0.0 Michael Edwards III 1-2 3 0.0 0.0 Coleton Smith 1-0 1 0.0 0.0 J.D. Lampley 1-1 2 0.0 1.0 Qtr Time Scoring Play -1 0.0 0.0 J.D. Lampley 1-1 2 0.0 1.0 1st 13:34 TLS - #18 K.Benjamin 31 yd pass from #11 K.Francis (#91 C.Meyer kick missed), 4-75, 01:26		UA-	A														
Tyree Carlisle 0-2 2 0.0 0.0 Michael Edwards III 1-2 3 0.0 0.0 Cole to N 1-0 1 0.0 0.0 J.D. Lampley 1-1 2 0.0 1.0 Qtr Time Scoring Play V-I 1.0 1 0.0 <	Tackles					0.0				-		-					
Coleton Smith 1-0 1 0.0 0.0 J.D. Lampley 1-1 2 0.0 1.0 Otr Time Scoring Play V-I 2 0.0 1.0 1st 13:34 TLS - #18 K.Benjamin 31 yd pass from #11 K.Francis (#91 C.Meyer kick missed), 4-75, 01:26 6-6 1st 10:20 ECU - #1 J.Johnson 4 yd pass from #15 A.Flinn (#95 A.Conrad kick), 6-75, 03:14 6-7 1st 04:48 ECU - #47 R.Harris 50 yd rush (#95 A.Conrad kick), 1-40, 00:25 6-1	Tackles Dayne Hodge	2-2	2	4					Julius Wood	0-3	3	3		0.0		0.0	
Qtr Time Scoring Play V-I 1st 13:34 TLS - #18 K.Benjamin 31 yd pass from #11 K.Francis (#91 C.Meyer kick missed), 4-75, 01:26 6-1 1st 10:20 ECU - #1 J.Johnson 4 yd pass from #15 A.Flinn (#95 A.Conrad kick), 6-75, 03:14 6-1 1st 04:48 ECU - #47 R.Harris 50 yd rush (#95 A.Conrad kick), 1-40, 00:25 6-1	Tackles Dayne Hodge Julien Simon	2-2 1-1	<u>2</u> 1	4 2		1.0		1.0									
1st 13:34 TLS - #18 K.Benjamin 31 yd pass from #11 K.Francis (#91 C.Meyer kick missed), 4-75, 01:26 6-1 1st 10:20 ECU - #1 J.Johnson 4 yd pass from #15 A.Flinn (#95 A.Conrad kick), 6-75, 03:14 6-1 1st 04:48 ECU - #47 R.Harris 50 yd rush (#95 A.Conrad kick), 1-40, 00:25 6-1	Tackles Dayne Hodge Julien Simon Tyree Carlisle	2-2 1-1 0-2	2 1 2	4 2 2		1.0 0.0		1.0 0.0	Michael Edwards III	1-2	2	3		0.0		0.0	
1st 10:20 ECU - #1 J.Johnson 4 yd pass from #15 A.Flinn (#95 A.Conrad kick), 6-75, 03:14 6-7 1st 04:48 ECU - #47 R.Harris 50 yd rush (#95 A.Conrad kick), 1-40, 00:25 6-1	Tackles Dayne Hodge Julien Simon Tyree Carlisle Coleton Smith	2-2 1-1 0-2 1-0	2 1 2	4 2 2		1.0 0.0		1.0 0.0	Michael Edwards III	1-2	2	3		0.0		0.0 1.0	
1st 04:48 ECU - #47 R.Harris 50 yd rush (#95 A.Conrad kick), 1-40, 00:25 6-1	Tackles Dayne Hodge Julien Simon Tyree Carlisle Coleton Smith Qtr Time Scoring F	2-2 1-1 0-2 1-0 Play	2 1 2)	4 2 2 1	rom #1	1.0 0.0 0.0	rancia	1.0 0.0 0.0	Michael Edwards III J.D. Lampley	1-2 1-1	2	3		0.0		0.0 1.0 V-I	
	Tackles Dayne Hodge Julien Simon Tyree Carlisle Coleton Smith Otr Time Scoring F 1st 13:34 TLS - #18	2-2 1-1 0-2 1-0 Play K.Benja	2 1 2) min 31	4 2 1 yd pass f		1.0 0.0 0.0 1 K.Fr		1.0 0.0 0.0 (#91 C.Mey	Michael Edwards III J.D. Lampley ver kick missed), 4-75, 01:2	1-2 1-1	2	3		0.0		0.0 1.0 V-H 6-0	
	Tackles Dayne Hodge Julien Simon Tyree Carlisle Coleton Smith Otr Time Scoring F 1st 13:34 TLS - #18 1st 10:20 ECU - #1	2-2 1-1 0-2 1-0 Play K.Benja J.Johnso	2 1 2 2 0 min 31 20 4 yd	4 2 1 yd pass f pass fron	n #15 A	1.0 0.0 0.0 1 K.Fr	(#95 /	1.0 0.0 0.0 (#91 C.Mey A.Conrad ki	Michael Edwards III J.D. Lampley ver kick missed), 4-75, 01:2	1-2 1-1	2	3		0.0		0.0 1.0 V-H 6-0 6-7	





		2nd Quarter	
2-9	ECU44	No Huddle-Shotgun #11 K.Francis pass complete short right to #23 A.Watkins for 10 yards to the ECU34 (#33 Z.Barker), 1ST DOWN.	P8
1-10	ECU34	No Huddle-Shotgun #23 A.Watkins rush left for 0 yards to the ECU34 (#26 I.Brown-Murray).	
2-10 3-10	ECU34 ECU34	No Huddle-Shotgun #11 K.Francis pass incomplete short middle to #20 G.Tempest. No Huddle-Shotgun #11 K.Francis pass complete short right to #18 K.Benjamin for 33 yards to the ECU01 (#6 T.Jackson),	P9
		1ST DOWN. (12:56) Timeout by TLS.	
1-G		No Huddle-Shotgun #3 B.Jackson rush middle for 1 yard gain to the ECU00 TOUCHDOWN, clock 12:49.	
	EC003	#91 C.Meyer kick attempt good (H: #9 S.Kittleman, LS: #85 A.Ortega). Tulsa 20, East Carolina 14.	
		6 plays, 45 yards, 02:36	
East	Carolina	#18 M.Slaba kickoff 57 yards to the ECU08 #37 K.Edmonds return 14 yards to the ECU22 (#50 C.Strudwick; #23 C.Peters).	
1-10	ECU22	No Huddle-Shotgun #30 J.Bond rush left for 14 yards gain to the ECU36 (#4 T.Carlisle), out of bounds, 1ST DOWN.	R4
		No Huddle-Shotgun #15 A.Flinn pass complete short left to #5 C.Sowell for 10 yards to the ECU46 (#4 T.Carlisle), 1ST DOWN.	P5
		No Huddle-Shotgun #15 A.Flinn pass incomplete short middle to #88 J.Hatfield.	
		No Huddle-Shotgun #15 A.Flinn rush middle for 5 yards gain to the TLS49 (#4 T.Carlisle). No Huddle-Shotgun #15 A.Flinn pass complete short left to #1 J.Johnson for 4 yards to the TLS45 (#11 D.Jones).	
0-0	12349	(10:17) Timeout by ECU.	
4-1		No Huddle-Shotgun #47 R.Harris rush middle for 2 yards gain to the TLS43 (#1 K.Ray; #8 C.Smith), 1ST DOWN.	R6
		No Huddle-Shotgun #0 J.Patterson rush left for 6 yards gain to the TLS37 (#41 D.Hopkins; #1 K.Ray). No Huddle-Shotgun #15 A.Flinn rush middle for 5 yards gain to the TLS32 (#7 X.Lanier), 1ST DOWN.	R7
		No Huddle-Shotgun #15 A.Flinn pass complete deep right to #88 J.Hatfield for 32 yards to the TLS00 TOUCHDOWN, clock	P8
-		08:27, 1ST DOWN.	-
I	TLS03	#95 A.Conrad kick attempt good (H: #96 A.Trafford, LS: #49 A.Harper). Tulsa 20, East Carolina 21.	i
		9 plays, 78 yards, 04:17	
		#99 L.Marjan kickoff 65 yards to the TLS00, Touchback.	
		tarts at 08:27	
		No Huddle-Shotgun #11 K.Francis pass incomplete short right to #15 C.Chester.	
2-10	11525	No Huddle-Shotgun #11 K.Francis pass complete short left to #2 N.Rempert for 7 yards to the TLS32 (#22 M.Edwards III), out of bounds.	
3-3	TLS32	No Huddle-Shotgun #11 K.Francis pass complete short left to #2 N.Rempert for 4 yards to the TLS36 (#28 S.Revel), 1ST DOWN.	P10
1-10	TLS36	No Huddle-Shotgun #23 A.Watkins rush right for 11 yards gain to the TLS47 (#17 D.King), 1ST DOWN.	R11
1-10	TLS47	No Huddle-Shotgun #11 K.Francis pass complete short right to #15 C.Chester for 10 yards to the ECU43 (#28 S.Revel), 1ST DOWN, PENALTY ECU Pass Interference declined.	P12
1-10	ECU43	No Huddle-Shotgun #23 A.Watkins rush middle for 2 yards gain to the ECU41 (#92 C.Mims; #3 C.Stephens).	
2-8	ECU41 ECU46	PENALTY TLS Encroachment (#2 J.Cannady) 5 yards from ECU41 to ECU46. NO PLAY. No Huddle-Shotgun #11 K.Francis pass incomplete deep middle to #47 E.Hall.	
3-13	ECU46	No Huddle-Shotgun #11 K.Francis rush middle for 17 yards gain to the ECU29, End Of Play, 1ST DOWN, PENALTY TLS	R13
		UNR: Unnecessary Roughness (#51 T.Li'o Marks) 15 yards from ECU29 to ECU44.	-
1-10	ECU44	No Huddle-Shotgun #11 K.Francis pass complete short right to #47 E.Hall for 1 yard to the ECU43 (#25 K.McKinstry).	
2-9 3-9	ECU43 ECU43	No Huddle-Shotgun #3 B.Jackson rush middle for 0 yards to the ECU43 (#53 S.Ware). No Huddle-Shotgun #11 K.Francis pass intercepted by #28 S.Revel at ECU28 #28 S.Revel return 0 yards to the ECU28 (#3	
00	20010	B.Jackson).	
F	Constitution	11 plays, 32 yards, 05:00	
		a drive starts at 03:27 No Huddle-Shotgun #15 A.Flinn pass complete short right to #47 R.Harris for 12 yards to the ECU40 (#25 J.Oliver), 1ST	P9
1-10	L0020	DOWN.	19
1-10	ECU40	No Huddle-Shotgun #15 A.Flinn rush right for 4 yards gain to the ECU44 (#1 K.Ray).	
		PENALTY ECU False Start (#65 D.Hall) 5 yards from ECU44 to ECU39. NO PLAY.	
		No Huddle-Shotgun #15 A.Flinn pass complete short right to #5 C.Sowell for 41 yards to the TLS20 (#1 K.Ray), out of bounds, 1ST DOWN.	P10
1-10 2-6		No Huddle-Shotgun #15 A.Flinn rush middle for 4 yards gain to the TLS16 (#40 M.Kulkin). No Huddle-Shotgun #47 R.Harris rush middle for 4 yards gain to the TLS12 (#1 K.Ray; #39 D.Hodge).	
2-0	12010	(00:54) Timeout by ECU.	
3-2	TLS12	No Huddle-Shotgun #47 R.Harris rush middle for 0 yards to the TLS12 (#1 K.Ray). (00:07) Timeout by ECU.	
	TICIC	(00:07) Timeout by TLS.	
4-2	TLS12	(00:07) #95 A.Conrad field goal attempt from 29 yards GOOD (H: #96 A.Trafford, LS: #49 A.Harper), clock 00:02. Tulsa 20, East Carolina 24.	
L		7 plays, 60 yards, 03:25	!
		#99 L.Marjan kickoff 49 yards to the TLS16 #18 K.Benjamin return 21 yards to the TLS37 (#7 S.Dankah).	
		Time 1st Downs Conversions	

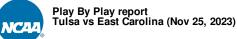
		Time		1st D	owns		Conve	ersions			
Summary	Score	Poss	R	Р	Х	т	3rd	4td	Rushing	Passing	Penalties
Tulsa	7	07:13	2	4	0	6	3-4	0-0	6-31	6-10-1-65	2-20
East Carolina	10	07:47	3	4	0	7	0-2	1-1	9-44	5-6-0-99	1-5





SECOND QUARTER									TLS				ECl	J	
Score									7				10		
FIRST DOWNS									6				7		
RUSHES-YARDS (NE	T)								6-31				9-44	1	
PASSING YDS (NET)									65				99		
Passes Cmp-Att-Int									6-10-1				5-6-0	0	
TOTAL OFFENSE PL	AYS-YA	RDS							16-96				15-14	43	
Fumble Returns-Yards	6								0-0				0-0		
Punt Returns-Yards									0-0				0-0		
Kickoff Returns-Yards									1-21				1-14	1	
Interception Returns-Y	'ards								0-0				1-0		
Punts (Number-Avg)									0-0.0				0-0.0	0	
Fumbles-Lost									0-0				0-0		
Penalties-Yards									2-20				1-5		
Possession Time									07:13				07:4	7	
Third-Down Conversio	ns								3 of 4				0 of	2	
Fourth-Down Conversi	ons								0 of 0				1 of	1	
Red-Zone Scores-Cha	nces								0-0				1-1		
		TUL	.SA						EA	ST CA					
Rushing	No.	Gain	Loss	Net	TD	Lg	Avg	Rushing	No.	Gain	Loss	Net	TD	Lg	Avg
Kirk Francis	1	17	0	17	0	17	17.0	Alex Flinn	4	18	0	18	0	5	4.5
Anthony Watkins	3	13	0	13	0	11	4.3	Javious Bond	1	14	0	14	0	14	14.
Bill Jackson	2	1	0	1	1	1	0.5	Rahjai Harris	3	6	0	6	0	4	2.0
								Jhari Patterson	1	6	0	6	0	6	6.0
Passing	C-A	-1	Yds	TD	Lor	ng	Sack	Passing	C-A-	I Y	′ds ⁻	D	Lon	g	Sack
Kirk Francis	6-10	-1	65	0	33	}	0	Alex Flinn	5-6-0)	99	1	41		0
Receiving	TAR	No.	Yards	5 Y/	AC	TD	Long	Receiving	TAR	No.	Yards	YA	C	TD	Long
Nick Rempert	2	2	11	(0	0	7	Chase Sowell	2	2	51	3	8	0	41
Kamdyn Benjamin	1	1	33	3	4	0	33	Jsi Hatfield	2	1	32	C)	1	32
Anthony Watkins	1	1	10	ę	9	0	10	Rahjai Harris	1	1	12	1:	2	0	12
Carl Chester	2	1	10	(C	0	10	Jaylen Johnson	1	1	4	C)	0	4
Punting	No.	Yds	Avg	Loi	ng	In20	тв	Punting	No.	Yds	Avg	Lor	g	In20	тв
Punt Returns	No.		Yards		TD	I	ong	Punt Returns	No.		Yards		ΓD	L	ong
Kick Returns	No.		Yards		TD		ong	Kick Returns	No.		Yards	-	ГD	L	ong
Kamdyn Benjamin	1		21		0		21	Kamarro Edmonds	1		14		0		14
Tackles	UA-	A	Total		Sacks	5	TFL	Tackles	UA-	A	Total	:	Sacks	;	TFL
Kendarin Ray	3-3	3	6		0.0		0.0	Shavon Revel	2-0)	2		0.0		0.0
Tyree Carlisle	3-0)	3		0.0		0.0	Chad Stephens	0-1	1	1		0.0		0.0
Bill Jackson	1-()	1		0.0		0.0	CJ Mims	0-1	1	1		0.0		0.0
Canon Peters	0-1	1	1		0.0		0.0	Devon King	1-()	1		0.0		0.0
Qtr Time Scoring								Ŭ							V-H
2nd 12:49 TLS - #3	-	on 1 vd	rush (#91	C.Mev	ver kir	k). 6-4	15. 02:36								7-0
2nd 08:27 ECU - #8		•	•			,		kick) 9-78 04·17							7-7
		,	d FG, 7-6												7-10





					3	rd Qua	rter					
East Caroling	#18 M.Slaba kicko		s to the E	CU18	8 #88 J.Ha	atfield re	turn 6 yard	Is to the EC	U24 (#26 Z.Neils	sen).		
1-10 ECU24	a drive starts at 14 No Huddle-Shotgu	ın #47 R.H										
	No Huddle-Shotgu No Huddle-Shotgu									31 OB hurried	by #40	
	M.Kulkin (#25 J.Ol	iver; #1 K.	Ray).	-		-		-			-	
4-3 ECU31	#12 L.Larsen punt yards from TLS29			.S28 fa	air catch t	oy #18 k	K.Benjamin	at TLS28 P	ENALTY TLS H	olding (#38 J.M	urphy) 10	
Tuloo drivo o					3 play	s, 7 yard	ds, 01:49					
	tarts at 13:01 No Huddle-Shotgu	ın #23 A.W	/atkins ru	ish rig	ht for 6 ya	ards gai	n to the TL	S25 (#2 B.C	Davis; #4 J.Wood	d).		
	No Huddle-Shotgu TLS34, 1ST DOW	N.			•	Ũ					unds at	P14
	No Huddle-Shotgu No Huddle-Shotgu DOWN.										y, 1ST	P15
	No Huddle-Shotgu									hnson).		
2-9 ECU14 3-5 ECU10	No Huddle-Shotgu No Huddle-Shotgu	in #6 J.For in #11 K.F	rancis pa	ass inc	complete s	short lef	t to #47 E.F	Hall broken	up by #6 T.Jack	son.		
4-5 ECU10	#91 C.Meyer field	goal atterr	pt from 2				S.Kittlemar Carolina 24		.Ortega), clock	09:16.		
						,	ds, 03:45	•				
Fact Caroling	#18 M.Slaba kicko a drive starts at 09		s to the E	CU05				ds to the EC	CU30, out of bou	inds at ECU30.		
	No Huddle-Shotgu		ond rush	middl	e for 4 ya	rds gain	to the EC	U34 (#0 B.K	openski).			
	No Huddle-Shotgu No Huddle-Shotgu											R11
1-10 TLS46	No Huddle-Shotgu	in #15 A.F	linn sack	ed for	loss of 8	yards to	the ECU4	6 (#8 C.Smi	ith).	VIN.		nii
#60 E.Poku in 2-18 ECU46	<i>jured on the play.</i> (07:02) No Huddle	-Shotgun	#15 A.Fli	inn pa	ss interce	pted by	#11 D.Jon	es at TLS25	5, End Of Play.			
	tarts at 06:47	-		·			rds, 02:23					
	No Huddle-Shotgu	ın #3 B.Jao	kson rus	sh left	for 7 yard	ds gain t	o the TLS3	82 (#7 S.Dar	nkah) PENALTY	ECU Personal	Foul (#7	X16
1 10 TI S/7	S.Dankah) 15 yaro No Huddle-Shotgu						to the TI S	10 End Of E	Play			
2-8 TLS49	No Huddle-Shotgu ECU41, 1ST DOW	ın #11 K.F /N.	rancis pa	ass co	mplete sh	ort left t	o #18 K.Be	enjamin for 1	10 yards to the E			P17
1-10 ECU41	No Huddle-Shotgu Targeting (#51 T.I	in #11 K.F	rancis ru	sh left	t for 4 yar	ds gain '	to the ECU	37 (#40 J.S	huford; #11 J.Le	ewis) PENALTY	TLS	
1-24 TLS45	No Huddle-Shotgu D.Nash) 15 yards	ın #11 K.F	rancis pa	ass inc	complete o	deep lef	t to #2 N.R	empert PEN	IALTY ECU Pas	s Interference (#27	X18
1-10 ECU40	No Huddle-Shotgu	in #11 K.F	rancis pa	ass inc	complete o	deep lef	t to #2 N.R	empert, 1ST	DOWN, PENA	TY ECU Pass		X19
1-10 ECU25	Interference (#28 No Huddle-Shotgu	ın #11 K.F								e ECU09 (#26 I	.Brown-	P20
1-G ECU09	Murray), 1ST DOV No Huddle-Shotgu		/atkins ru	ısh mi	ddle for 0	vards to	o the ECUC)9 (#3 C.Ste	phens: #2 B.Da	vis).		
2-G ECU09	No Huddle-Shotgu	in #23 A.W	latkins ru	ısh mi	ddle for 1	yard ga	ain to the E	CU08 (#90	É.Morris; #2 B.D	avis).	T 1	
3-G EC008	No Huddle-Shotgu ruling on the field l	has been o	rancis pa overturne	ass inc ed. Th	complete s e pass wa	snort rig as incom	nt to #15 C iplete (OVE		PLAY: No Hudd	/ is under revie lle-Shotaun #11	w. The I K.Francis	
	pass intercepted b	y #26 I.Br	own-Mur	ray at	ECU00, 1	Touchba	ack).			0		
4-G ECU08	#91 C.Meyer field	goal atter	ipt from 2				S.Kittlemar Carolina 24		.Ortega), clock	03:15.		
L					8 plays	s, 67 yar	rds, 03:32	-				1
East Carolina	#18 M.Slaba kicko a drive starts at 03		s to the E	CU00	, Touchba	ack.						
1-10 ECU25	No Huddle-Shotgu	in #47 R.H										
	No Huddle-Shotgu DOWN.		•					-		648 (#25 J.Olive	er), 1ST	P12
1-10 TLS48 2-12 TLS50	No Huddle-Shotgu No Huddle-Shotgu									n)		
	No Huddle-Shotgu DOWN.										e), 1ST	P13
1-10 TLS35	No Huddle-Shotgu	ın #47 R.H	arris rus	h left f	for 1 yard	gain to	the TLS34	(#39 D.Hod	lge; #0 B.Kopen	ski).		
		Time		1st I	Downs		Conve	ersions				
Summary	Score	Poss	<u>R</u>	P	<u>x</u>	<u>T</u>	3rd	4td	Rushing	Passing	Penalt	
Tulsa East Carolina	6 0	07:17 07:43	0 1	4 2	3 0	7 3	0-2 2-3	0-0 0-0	8-25 10-29	4-6-0-82 3-4-1-35	2-24 3-45	

ummary	Score	Poss	R	Р	Х	Т	3rd	4td	Rushing	Passing	Penalties
ulsa	6	07:17	0	4	3	7	0-2	0-0	8-25	4-6-0-82	2-24
ast Carolina	0	07:43	1	2	0	3	2-3	0-0	10-29	3-4-1-35	3-45



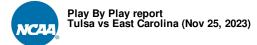


THIRD QUARTER								TLS				ECL	J	
Score								6				0		
FIRST DOWNS								7				3		
RUSHES-YARDS (NE	ET)							8-25				10-2	9	
PASSING YDS (NET)							82				35		
Passes Cmp-Att-Int								4-6-0				3-4-*	1	
TOTAL OFFENSE PI	LAYS-YAF	RDS						14-107				14-6	4	
Fumble Returns-Yards	S							0-0				0-0		
Punt Returns-Yards								0-0				0-0		
Kickoff Returns-Yards	3							0-0				2-31		
Interception Returns-	rards							1-0				0-0		
Punts (Number-Avg)								0-0.0				1-41.	0	
Fumbles-Lost								0-0				0-0		
Penalties-Yards								2-24				3-45	5	
Possession Time								07:17				07:4	3	
Third-Down Conversion	ons							0 of 2				2 of	3	
Fourth-Down Convers	ions							0 of 0				0 of	0	
Red-Zone Scores-Cha	ances							2-2				1-1		
		TUL	SA					EAS	т са	ROLINA	۱			
Rushing	No.	Gain	Loss	Net	TD L	g Avg	Rushing	No.	Gain	Loss	Net	TD	Lg	Avg
Anthony Watkins	4	11	0	11	0 6	6 2.8	Rahjai Harris	5	15	0	15	0	7	3.0
Bill Jackson	1	7	0	7	0 7	7.0	Javious Bond	2	9	0	9	0	5	4.5
Jordan Ford	2	5	0	5	0 4	2.5	Alex Flinn	3	15	10	5	0	15	1.7
Kirk Francis	1	2	0	2	0 2	2 2.0								
Passing	C-A-I	Y	ds T	D L	.ong	Sack	Passing	C-A-I	١	/ds 1	D	Long	g	Sack
Kirk Francis	4-6-0	8	32 ()	47	0	Alex Flinn	3-4-1		35	0	26		2
Receiving	TAR	No.	Yards	YAC	TD	Long	Receiving	TAR	No.	Yards	Y	AC	TD	Long
Kamdyn Benjamin	2	2	57	8	0	47	Chase Sowell	2	2	35	1	3	0	26
Carl Chester	3	2	25	1	0	16	Jhari Patterson	1	1	0	-	1	0	0
Ethan Hall	1	0	0	0	0	0	Jsi Hatfield	1	0	0	(C	0	0
Punting	No.	Yds	Avg	Long	In2	0 ТВ	Punting	No.	Yds	Avg	Lo	ng	In20	ТВ
			U				Luke Larsen	1	41	41.0	4	1	0	0
Punt Returns	No.		Yards	TD)	Long	Punt Returns	No.		Yards		TD	L	.ong
Kick Returns	No.		Yards	TD)	Long	Kick Returns	No.		Yards		TD		.ong
						3	Jsi Hatfield	2		31		0	_	25
Tackles	UA-A	4	Total	Sa	cks	TFL	Tackles	UA-/	4	Total		Sacks		TFL
Kendarin Ray	1-3		4		.0	0.0	BJ Davis	0-3		3		0.0		0.0
Tyree Carlisle	3-0		3		.0	0.0	Chad Stephens	0-2		2		0.0		0.0
Ben Kopenski	1-1		2		.0	0.0	CJ Mims	0-1		1		0.0		0.0
Jaise Oliver	1-1		2		.0	0.0	D'Anta Johnson	0-1		1		0.0		0.0
Qtr Time Scoring			-	0		0.0	Drina ooniioon	0-1				0.0		0.0 V-Н
-	-	00	EC 0.74	02.45										
3rd 09:16 TLS - #9*	i Givleyer	∠o ya i	ru, ŏ-/1,	03.45										3-0





4th Quarter 2-9 TLS34 No Huddle-Shotgun #47 R.Harris rush left for 17 yards gain to the TLS17 (#1 K.Ray), 1ST DOWN.	R14
1-10 TLS17 No Huddle-Shotgun #47 R.Harris rush right for 5 yards gain to the TLS12 (#1 K.Ray). 2-5 TLS12 No Huddle-Shotgun #30 J.Bond rush left for 0 yards to the TLS12 (#25 J.Oliver).	
3-5 TLS12 No Huddle-Shotgun #15 A.Flinn rush right for 3 yards gain to the TLS09 (#25 J.Oliver).	
4-2 TLS09 #95 A.Conrad field goal attempt from 26 yards GOOD (H: #96 A.Trafford, LS: #49 A.Harper), clock 12:12. Tulsa 26, East Carolina 27.	
<i>11 plays, 66 yards, 06:03</i> #99 L.Marjan kickoff 63 yards to the TLS02 #6 J.Ford return 30 yards to the TLS32 (#7 S.Dankah).	
Tulsa drive starts at 12:04	
 1-10 TLS32 No Huddle-Shotgun #23 A.Watkins rush right for 3 yards gain to the TLS35 (#4 J.Wood; #21 J.Huff). 2-7 TLS35 No Huddle-Shotgun #23 A.Watkins rush middle for 3 yards loss to the TLS32 (#3 C.Stephens; #53 S.Ware). 3-10 TLS32 No Huddle-Shotgun #11 K.Francis pass complete short left to #23 A.Watkins for 9 yards to the TLS41 (#22 M.Edwards II 	ll;
#11 J.Lewis). 4-1 TLS41 PENALTY TLS False Start (#50 G.Cantu) 5 yards from TLS41 to TLS36. NO PLAY. 4-6 TLS36 #29 A.Davies punt 47 yards to the ECU17.	
3 plays, 4 yards, 01:55 East Carolina drive starts at 10:09	
1-10 ECU17 No Huddle-Shotgun #15 A.Flinn pass complete short right to #88 J.Hatfield for 13 yards to the ECU30 (#11 D.Jones), 1S DOWN.	T P15
 1-10 ECU30 No Huddle-Shotgun #15 A.Flinn rush right for 21 yards gain to the TLS49 (#1 K.Ray), out of bounds, 1ST DOWN. 1-10 TLS49 No Huddle-Shotgun #15 A.Flinn pass incomplete deep right to #5 C.Sowell. 2-10 TLS49 No Huddle-Shotgun #47 R.Harris rush middle for 2 yards gain to the TLS47 (#40 M.Kulkin). 3-8 TLS47 No Huddle-Shotgun #15 A.Flinn pass intercepted by #25 J.Oliver at TLS42 #25 J.Oliver return 2 yards to the TLS44, End 	R16
Play. <i>5 plays, 36 yards, 02:03</i>	
Tulsa drive starts at 08:06 1-10 TLS44 No Huddle-Shotgun #11 K.Francis pass complete short right to #18 K.Benjamin for 7 yards to the ECU49, out of bounds	at
ECU49. 2-3 ECU49 No Huddle-Shotgun #3 B.Jackson rush middle for 2 yards gain to the ECU47 (#56 D.Johnson; #4 J.Wood).	
 a-1 ECU47 No Huddle-Shotgun #3 B.Jackson rush middle for 0 yards to the ECU47 (#25 K.McKinstry). a-1 ECU47 PENALTY TLS False Start (#56 W.Farniok) 5 yards from ECU47 to TLS48. NO PLAY. (06:58) Timeout by ECU. 	
4-6 TLS48 #29 A.Davies punt 33 yards to the ECU19 fair catch by #88 J.Hatfield at ECU19. 3 plays, 4 yards, 01:16	
East Carolina drive starts at 06:50	
 1-10 ECU19 No Huddle-Shotgun #47 R.Harris rush middle for 5 yards gain to the ECU24 (#1 K.Ray). 2-5 ECU24 No Huddle-Shotgun #47 R.Harris rush middle for 1 yard gain to the ECU25 (#57 Z.Hamden). 3-4 ECU25 No Huddle-Shotgun #15 A.Flinn pass complete short middle to #1 J.Johnson for 11 yards to the ECU36 (#39 D.Hodge), DOWN. 	1ST P17
 1-10 ECU36 No Huddle-Shotgun #15 A.Flinn pass incomplete deep right to #5 C.Sowell. 2-10 ECU36 No Huddle-Shotgun #47 R.Harris rush left for 9 yards gain to the ECU45 (#72 T.Newhouse; #4 T.Carlisle). 3-1 ECU45 (04:18) No Huddle-Shotgun #47 R.Harris rush middle for 1 yard loss to the ECU44 (#44 J.Anderson; #41 D.Hopkins). 4-2 ECU44 #12 L.Larsen punt 39 yards to the TLS17 fair catch by #18 K.Benjamin at TLS17. 6 plays, 25 yards, 03:32 	
Tulsa drive starts at 03:18	
1-10 TLS17 No Huddle-Shotgun #11 K.Francis pass complete short left to #2 N.Rempert for 6 yards to the TLS23, out of bounds at TLS23.	
 TLS23 No Huddle-Shotgun #23 A.Watkins rush middle for 1 yard gain to the TLS24 (#6 T.Jackson; #56 D.Johnson). TLS24 No Huddle-Shotgun #11 K.Francis pass incomplete short right to #15 C.Chester broken up by #26 I.Brown-Murray. TLS24 No Huddle-Shotgun #11 K.Francis pass incomplete short middle to #5 B.Presley. <i>4 plays, 7 yards, 00:47</i> 	
East Carolina drive starts at 02:31	1 by
1-10 TLS24 No Huddle-Shotgun #47 R.Harris rush middle for 9 yards loss to the TLS33 fumbled by #47 R.Harris at TLS24 recovered TLS #0 B.Kopenski at TLS33, End Of Play.	Бу
1 plays, -9 yards, 00:07 Tulsa drive starts at 02:24	
1-10 TLS33 No Huddle-Shotgun #11 K.Francis pass complete short middle to #87 L.McGary for 8 yards to the TLS41 (#26 I.Brown- Murray).	
 2-2 TLS41 No Huddle-Shotgun #11 K.Francis pass incomplete short middle to #15 C.Chester. 3-2 TLS41 No Huddle-Shotgun #3 B.Jackson rush middle for 6 yards gain to the TLS47 (#11 J.Lewis), 1ST DOWN. 1-10 TLS47 No Huddle-Shotgun #11 K.Francis pass complete short middle to #3 B.Jackson for 4 yards to the ECU49 (#4 J.Wood). 	R21
(01:14) Timeout by TLS. 2-6 ECU49 (01:25) No Huddle-Shotgun #11 K.Francis rush middle for 4 yards gain to the ECU45, End Of Play.	
 3-2 ECU45 PENALTY TLS False Start 5 yards from ECU45 to ECU50. NO PLAY. 3-7 ECU50 (01:04) No Huddle-Shotgun #11 K.Francis pass complete short middle to #3 B.Jackson for 9 yards to the ECU41 (#90 E.Morris), 1ST DOWN. 	P22
 1-10 ECU41 No Huddle-Shotgun #3 B.Jackson rush right for 1 yard loss to the ECU42 (#2 B.Davis). 2-11 ECU42 No Huddle-Shotgun #11 K.Francis pass incomplete deep middle to #5 B.Presley. 3-11 ECU42 No Huddle-Shotgun #11 K.Francis pass complete short left to #18 K.Benjamin for 15 yards to the ECU27 (#25 K.McKinst 1ST DOWN. 	ry), P23
 (00:12) Timeout by ECU. 1-10 ECU27 (00:14) No Huddle-Shotgun #23 A.Watkins rush right for 8 yards gain to the ECU19 (#21 J.Huff; #3 C.Stephens). (00:05) Timeout by TLS. (00:05) Timeout by ECU. 	
POWERED BY genius sports	



2-2 ECU19 #91 C.Meyer field goal attempt from 37 yards GOOD (H: #9 S.Kittleman, LS: #85 A.Ortega), clock 00:01. Tulsa 29, East Carolina 27.

)
11 plays, 48 yards, 02:23
#18 M.Slaba kickoff 28 yards to the ECU37 #34 J.Barker return for loss of 7 yards to the ECU30 lateral to #1 J.Johnson for
0 yards to the ECU30 fumbled by #1 J.Johnson at ECU30 recovered by TLS #50 C.Strudwick at ECU12, End Of Play.

	Time		1st Downs			Conve	ersions				
Summary	Score	Poss	R	Р	Х	Т	3rd	4td	Rushing	Passing	Penalties
Tulsa	3	06:29	1	2	0	3	3-6	0-1	9-20	7-11-0-58	3-15
East Carolina	3	08:31	2	2	0	4	1-4	0-0	11-53	2-5-1-24	0-0





FOURTH QUARTER									TLS				ECL	J	
Score									3				3		
FIRST DOWNS									3				4		
RUSHES-YARDS (NE	ET)								9-20				11-5	3	
PASSING YDS (NET)								58				24		
Passes Cmp-Att-Int									7-11-0				2-5-1	1	
TOTAL OFFENSE P	LAYS-YA	RDS							20-78				16-7	7	
Fumble Returns-Yard	S								0-0				0-0		
Punt Returns-Yards									0-0				0-0		
Kickoff Returns-Yards	5								1-30				125	5	
Interception Returns-	Yards								1-2				0-0		
Punts (Number-Avg)									2-40.0				1-39.	0	
Fumbles-Lost									0-0				2-2		
Penalties-Yards									3-15				0-0		
Possession Time									06:29				08:3	1	
Third-Down Conversion	ons								3 of 6				1 of	4	
Fourth-Down Convers	ions								0 of 1				0 of	0	
Red-Zone Scores-Cha	ances								1-1				0-0		
		TUL	.SA						EA	ST CA	ROLINA				
Rushing	No.	Gain	Loss	Net	TD	Lg	Avg	Rushing	No.	Gain	Loss	Net	TD	Lg	Avg
Anthony Watkins	4	12	3	9	0	8	2.2	Rahjai Harris	8	39	10	29	0	17	3.6
Bill Jackson	4	8	1	7	0	6	1.8	Alex Flinn	2	24	0	24	0	21	12.0
Kirk Francis	1	4	0	4	0	4	4.0	Javious Bond	1	0	0	0	0	0	0.0
Passing	C-A	·I	Yds	TD	Lon	g	Sack	Passing	C-A-	I Y	′ds T	D	Long	ng Sa	
Kirk Francis	7-11	-0	58	0	15		0	Alex Flinn	2-5-	1 :	24	0	13		0
Receiving	TAR	No.	Yards	YA	AC	TD	Long	Receiving	TAR	No.	Yards	Y	AC	TD	Long
Kamdyn Benjamin	2	2	22	2	2	0	15	Jsi Hatfield	1	1	13	2	2	0	13
Bill Jackson	2	2	13	3	3	0	9	Jaylen Johnson	1	1	11	(6	0	11
Anthony Watkins	1	1	9	ç)	0	9	Chase Sowell	2	0	0	()	0	0
Luke McGary	1	1	8	C)	0	8	Jhari Patterson	1	0	0	()	0	0
Punting	No.	Yds	Avg	Lor	ng	In20	тв	Punting	No.	Yds	Avg	Lo	ng	In20	тв
Angus Davies	2	80	40.0	47	7	2	0	Luke Larsen	1	39	39.0	39	9	1	0
Punt Returns	No.		Yards	-	TD		Long	Punt Returns	No.		Yards		TD	L	ong
Kick Returns	No.		Yards	-	TD		Long	Kick Returns	No.		Yards		TD	L	ong
Jordan Ford	1		30		0		30	Jackson Barker	1		-7		0		0
								Jaylen Johnson	0		-18		0		0
Tackles	UA-A Total		Sacks		;	TFL	Tackles	UA-A		Total		Sacks		TFL	
Kendarin Ray	4-0		4		0.0		0.0	Julius Wood	1-2		3		0.0		0.0
Jaise Oliver	2-0		2		0.0		0.0	Chad Stephens	0-2		2		0.0		0.5
Dayne Hodge	1-0		1		0.0		0.0	D'Anta Johnson	0-2		2		0.0		0.0
Demarco Jones	1-0		1		0.0		0.0	Jeremy Lewis	1-1		2				
Qtr Time Scoring											-				V-H
4th 12:12 ECU - #9	-	nd 26 v	d EG 11	66 06.	03										0-3
		-	FG, 11-48												0-3

